How to Register / Activate / Upgrade (Step-by-Step Manual)

Every user must register, activate or upgrade XTC 2 Clip before start using it.

Download XTC 2 Clip Client Tool and do the following:

Install it and run




Connect XTC 2 Clip to a computer, using any Micro SD card reader

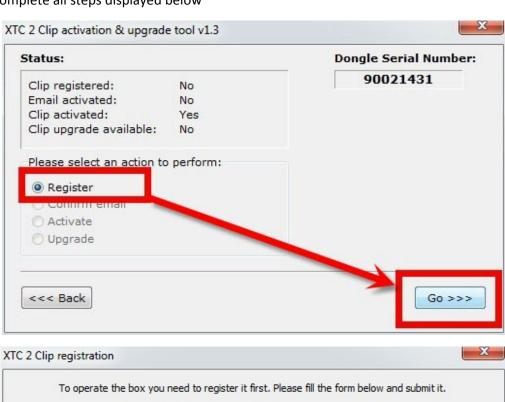


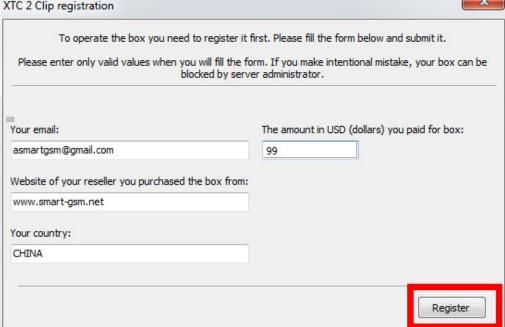
Please, make sure that a smart-card is inserted the correct way



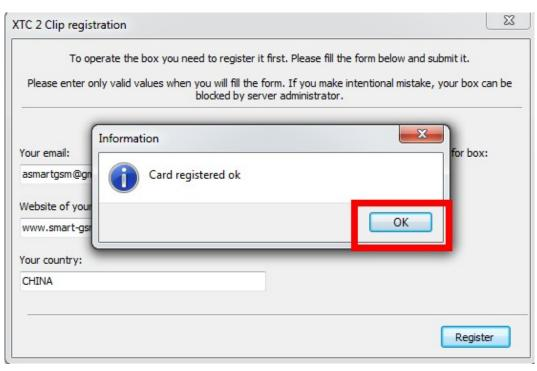


Now complete all steps displayed below

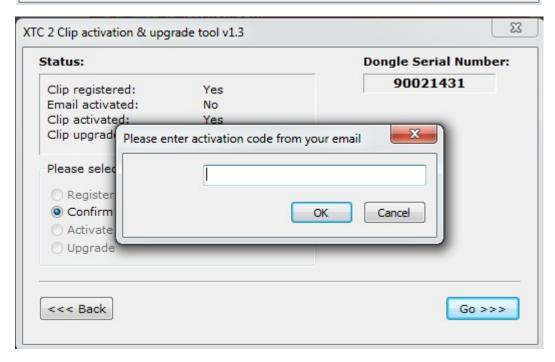












• Check your emails, you should receive an Activation Code (please check spam box as well, just in case)

